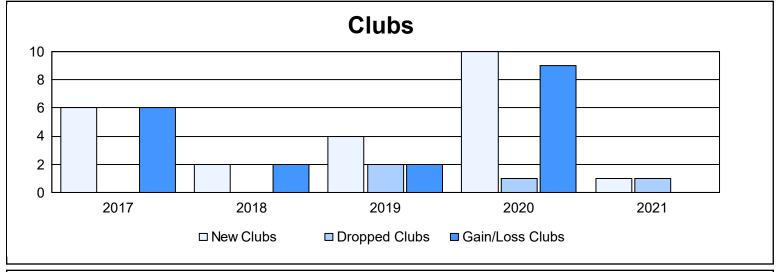
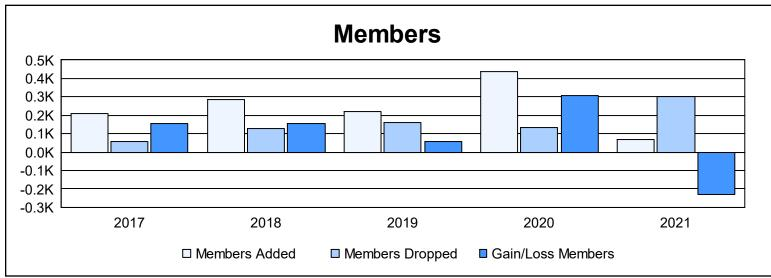
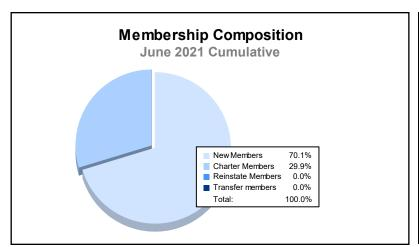
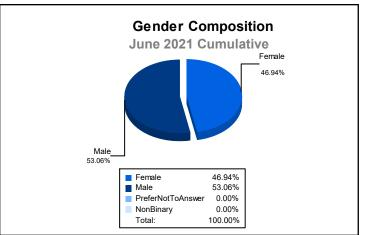
District 301A3 As of June 2021 Cumulative

Year	New Clubs	Dropped Clubs	Gain/ Loss Clubs	New Members	Charter Members	Reinstate Members	Transfer Members	Total Member Added	Total Members Dropped	Gain/ Loss Members
2016-2017	6	0	6	77	133	1	0	211	58	153
2017-2018	2	0	2	207	61	3	12	283	130	153
2018-2019	4	2	2	101	115	2	2	220	161	59
2019-2020	10	1	9	183	248	6	2	439	133	306
2020-2021	1	1	0	47	20	0	0	67	299	-232
Average	5	1	4	123	115	2	3	244	156	88









MBR0065 Page 2 of 2 5/10/2022 2:55:13AM